
Applicators & Dispensers





Retaining Ring Dispensers Rotor Clip retaining ring dispensers feature "rail" over which a stack of retaining rings can be slipped. Once in position, they can be "dispensed" one at a time using a retaining ring applicator for ease of installation. Two such models are available to meet you particular dispensing needs: **Spring Rail (SD)** dispensers are competitively priced and offer significant improvements (like more rail capacity and durable construction) on existing designs.

The Heavy Duty (D) is a more permanent version which features replaceable parts and can be permanently affixed to your work station. For use with Rotor Clip C, E/SE/YE, RE, PO/POL, DE, DC, ME & JE rings.

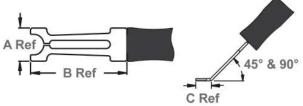
Features:

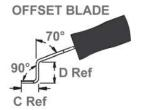
- Sturdy, Industrial-Quality Construction.
- · Fast, Easy Loading.
- · Accept Tape-Stacked Rings.
- Precise, Single Ring Ejection.
- Longer Rail For More Capacity.
- Part and Tool Number Stamped on Dispenser for Fast, Easy Identification of Tool and Corresponding Ring.
- Powder Metal Coating for a Durable, No-Rust Finish (Spring Rail Dispenser, Only.)

Retaining Ring Applicators

Applicators are designed to install standard inch & metric radial retaining rings on a shaft. Used with Rotor Clip Dispensers, applicators enable operators to install rings quickly and correctly and allows for installation without turning the tool (ring "snaps" when properly seated in groove.) Heat treated for strength. For use with Rotor Clip C, E/SE/YE, BE, RE, PO/POL, EL, DE, DC, ME and JE Retaining rings.







Please wear protective eyewear while installing and removing retaining rings & hose clamps.







RING		AF	PLICATO	DISPENSERS			
SIZE	APP. NO.	BLADE WIDTH A	BLADE LENGTH B	TIP LENGTH C	OFFSET D	HEAVY DUTY DISP. NO.	SPRING RAIL DISP. NO.
C-12	A-300	.264	1.438	.375	.375	D-10	SD-10
C-15	A-080	.500	1.438	.375	.375	D-20	SD-20
C-18	A-090	.500	1.438	.375	.375	D-30	SD-30
C-21	A-310	.350	1.438	.375	.375	D-40	SD-40
C-23	A-320	.500	1.438	.375	.375	D-50	SD-50
C-25	A-330	.500	1.438	.375	.375	D-60	SD-60
C-28	A-340	.500	1.438	.375	.375	D-70	SD-70
C-31	A-350	.500	1.438	.375	.375	D-80	SD-80
C-37	A-360	.812	2.218	.593	.625	D-90	SD-90
C-40	A-370	.812	2.218	.593	.625	D-100	SD-100
C-43	A-380	.812	2.218	.593	.625	D-110	SD-110
C-50	A-290	.812	2.218	.593	.625	D-120	SD-120
C-56	A-390	.812	2.218	.593	.625	D-130	SD-130
C-62	A-400	1.125	2.390	.765	.625	D-140	SD-140
C-68	A-410	1.125	2.390	.765	.625	D-150	SD-150
C-75	A-280	1.125	2.390	.765	.625	D-160	SD-160
C-81	A-420	1.125	2.390	.765	.625	D-170	SD-170
C-87	A-430	1.125	2.390	.765	.625	D-180	SD-180
C-93	A-440	1.562	2.625	,969	.625	(529)	
C-100	A-450	1.562	2.625	.969	.625	D-190	SD-190
C-112	A-460	1.562	2.625	.969	.625	D-200	SD-200
C-125	A-470	1.562	2.625	.969	.625	2	
C-137	A-480	1.562	1.875	1.188	.625	(379)	-:
C-150	A-490	1.562	1.875	1.188	.625		
C-162	A-491	2.250	3.344	N/A	N/A	(2 4)	- 5
C-175	A-492	2.250	3.344	N/A	N/A		

*45°, 90° and Offset applicators for C, E and RE retaining rings - Replace the last "0" of the applicator designation with a "4" (45°), "9" (90°), or "7" (0ffset.) (Ex., A-304, A-309, A-307, etc.)



Applicators & Dispensers



Applicators & Dispensers For use with Rotor Clip "PO/POL" Rings.**

RING		A	PPLICATO	DISPE	DISPENSERS		
SIZE	APP. NO.	BLADE WIDTH A	BLADE LENGTH B	TIP LENGTH C	OFFSET D	HEAVY DUTY DISP. NO.	SPRING RAIL DISP. NO.
P0-15	A-815	.500	1.438	.375	.625	D-800	SD-800
P0-18	A-818	.812	2.218	.593	.625	D-810	SD-810
P0-25	A-825	.812	2.218	.593	.625	D-820	SD-820
P0-31	A-831	.812	2.218	.593	.625	D-830	SD-830
P0-37	A-837	1.125	2.390	.765	.625	D-840	SD-840
P0-43	A-843	1.125	2.390	.765	.625	D-850	SD-850
P0-50	A-850	1.125	2.390	.765	.625	D-860	SD-860
P0-62	A-862	1.125	2.393	0.562	N/A		(+))
P0-75	A-875	1.562	2.625	0.812	N/A	- 4	020
P0-100	A-810	1.875	2.844	1.000	N/A	La Company	
POL-15	A-915	.500	1.438	.375	.625	D-900	SD-900
POL-18	A-918	.812	2.218	.593	.625	D-910	SD-910
POL-25	A-925	.812	2.218	.593	.625	D-820	SD-920
POL-31	A-931	.812	2.218	.593	.625	D-930	SD-930
POL-37	A-937	1.125	2.390	.765	.625	D-840	SD-940
POL-43	A-943	1.125	2.390	.765	.625	D-950	SD-950
POL-50	A-950	1.125	2.390	.765	.625	D-960	SD-960
POL-62	A-962	1.125	2.393	0.562	N/A	-	
P0L-75	A-975	1.562	2.625	0.812	N/A		(3)
POL-100	A-910	1.875	2.844	1.000	N/A		1.50

Applicators for PO/POL -62 thru -100 are sold as follows:



Heavy Duty Applicator Handles

Install large PO/POL retaining rings (sizes -62 to -100) quickly and safely. Features an applicator blade affixed to a heavy-duty handle. Plastic grip enables

you to hold tool steady as you strike the rear of the tool with a hammer/mallet to install the ring. Shield at top prevents injury.



Applicators & Dispensers For use with Rotor Clip "DC" Rings, **

RING	APPLICATORS	THE RESERVE AND DESCRIPTION OF THE PERSON NAMED IN	100000000000000000000000000000000000000	APPLICATORS
SIZE	APP.	HEAVY	SIZE	APP.
	NO.	DUTY		NO.
		DISP. NO.		
DC-3	A-545	34	DC-22	A-583
DC-4	A-080	D-502	DC-23	A-584
DC-5	A-547	D-503	DC-24	A-585
DC-6	A-320	-	DC-25	A-586
DC-7	A-120	D-757	DC-26	A-586
DC-8	A-570	D-506	DC-28	A-588
DC-9	A-571	D-507	DC-30	A-589
DC-10	A-572	D-508	DC-32	A-590
DC-11	A-573	D-608	DC-35	A-591
DC-12	A-290	D-515	DC-36	A-592
DC-13	A-190	-	DC-38	A-593
DC-14	A-390	-	DC-40	A-594
DC-15	A-577	12	DC-42	A-595
DC-16	A-400		DC-45	A-596
DC-17	A-579	17	DC-48	A-597
DC-18	A-200	-	DC-50	A-598
DC-19	A-280	- 2	DC-52	A-599
DC-20	A-582	- 6	DC-55	A-600

Please contact Technical Sales for DC applicator specifications: +1 732.469.7333, tech@rotorclip.com.

RE

Applicators & Dispensers For use with Rotor Clip "RE" Rings.*

RING		A	PPLICATO	ORS	DISPENSERS		
SIZE	APP. NO.	BLADE WIDTH A	BLADE LENGTH B	TIP LENGTH C	OFFSET	DUTY DISP. NO.	SPRING RAIL DISP. NO.
RE-9	A-080	.500	1.438	.375	.375	D-330	SD-330
RE-12	A-520	.500	1.438	.375	.375	D-340	SD-340
RE-15	A-120	.500	1.438	.375	.375	D-350	SD-350
RE-18	A-130	.500	1.438	.375	.375	D-260	SD-355
RE-21	A-140	.812	2.218	.593	.625	D-360	SD-360
RE-25	A-160	.812	2.218	.593	.625	D-270	SD-365
RE-31	A-500	.812	2.218	.593	.625	D-370	SD-370
RE-37	A-170	.812	2.218	.593	.625	D-280	SD-375
RE-43	A-270	1.125	2.390	.765	.625	D-380	SD-380
RE-50	A-200	1.125	2.390	.765	.625	D-300	SD-385
RE-56	A-280	1.125	2.390	.765	.625	D-150	SD-386



Applicators & Dispensers For use with Rotor Clip "ME" Rings.**

RING		A	PPLICATO	ORS		DISPENSERS
SIZE	APP. NO.	BLADE WIDTH	BLADE LENGTH		OFFSET	HEAVY DUTY
		A	В	C	D	DISP. NO.
ME-1	A-010	.265	1.438	.375	.375	(40)
ME-2	A-040	.265	1.438	.375	.375	D-210
ME-3	A-050	.500	1.438	.375	.375	D-230
ME-4	A-100	.500	1.438	.375	.375	D-250
ME-5	A-120	.500	1.438	.375	.375	D-260
ME-6	A-140	.812	2.218	.593	.625	D-360
ME-7	A-150	.812	2.218	.593	.625	D-270
ME-8	A-290	.812	2.218	.593	.625	D-370
ME-9	A-608	.812	2.218	.593	.625	D-690
ME-10	A-170	.812	2.218	.593	.625	D-280
ME-11	A-180	.812	2.218	.593	.625	D-290
ME-12	A-609	1.125	2.390	.765	.625	D-660
ME-13	A-200	1.125	2.390	.765	.625	D-300
ME-15	A-612	1.125	2.390	.969	.625	D-672
ME-16	A-210	1.125	2.390	.765	.625	D-160
ME-22	A-240	1.125	2.625	.969	.625	D-320



Applicators & Dispensers For use with Rotor Clip "JE" Rings.**

RING		APPLICATORS								
SIZE	APP.	BLADE	BLADE	TIP	. 100 000 100 000 0000	HEAVY				
	NO.	WIDTH	LENGTH	LENGTH	OFFSET	DUTY				
		Α	В	C	D	DISP. NO.				
JE-2	A-080	.500	1.438	.375	.375	<u> </u>				
JE-2.5	A-050	.500	1.438	.375	.375	D-330				
JE-3	A-070	.500	1.438	.375	.375	D-240				
JE-4	A-340	.500	1.438	.375	.375	D-757				
JE-5	A-605	.812	2.218	.593	.625	D-758				
JE-6	A-606	.812	2.218	.593	.625	D-759				
JE-7	A-607	.812	2.218	.593	.625	-				
JE-8	A-608	.812	2.218	.593	.625	D-761				
JE-12	A-612	1.562	2.625	.969	.625	D-730				

*45°, 90° and Offset applicators for C, E and RE retaining rings - Replace the last "0" of the applicator designation with a "4" (45°), "9" (90°), or "7" (Offset.) (Ex., A-304, A-309, A-307, etc.)

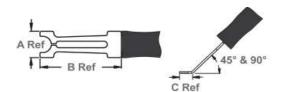
**45°, 90° and Offset applicators for DE, DC, PO/POL, EL, JE and ME retaining rings - To the end of the applicator designation, add a "4" (45°), "9" (90°), or "7" (Offset.) (Ex., A-7084, A-7089, A-7087, etc.)

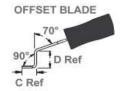
Please wear protective eyewear while installing and removing retaining rings & hose clamps.

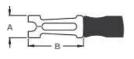


Applicators & Dispensers









For Bowed "E" Rings

BE

BSE





RING		AP	APPLICATORS					
SIZE	APP. NO.			TIP LENGTH C (mm)		ROD STACKED DISP. NO.		
DE-0,8	A-708	6.73	36.53	9.53	9.53	-		
DE-1,2	A-712N	5.59	36.53	9.53	9.53	RD-712		
DE-1,5	A-715N	5.59	36.53	9.53	9.53	RD-715		
DE-1,9	A-719N	5.59	36.53	9.53	9.53	RD-719		
DE-2,3	A-723N	7.87	36.53	9.53	9.53	RD-723		
DE-3,2	A-310N	8.89	36.53	9.53	9.53	RD-732		
DE-4	A-340N	11.25	36.53	9.53	9.53	RD-410		
DE-5	A-605N	13.06	56.34	15.06	15.88	RD-360		
DE-6	A-606N	13.92	56.34	15.06	15.88	RD-360		
DE-7	A-607N	17.22	56.34	15.06	15.88	RD-607		
DE-8	A-608N	18.80	56.34	15.06	15.88	RD-608		
DE-9	A-609N	21.50	60.71	19.43	15.88	RD-610		
DE-10	A-610N	21.59	60.71	19.43	15.88	RD-610		
DE-12	A-612	39.68	66.68	24.61	15.88	(12)		
DE-15	A-615	39.67	66.68	24.61	15.88	8.0		
DE-19	A-619	47.63	72.24	30.18	15.88	(#)		

Applicators & Dispensers

APPLICATORS

36.53

36.53

36.53

36.53

36.53

36.53

36.53

56.34

56.34

56.34

56.34

60.71

60.71

66.68

66.68

BLADE BLADE

Subject to availability.

A (mm)

6.73

6.73

6.73

6.73

8 89

12.70

20.62

20.62

20.62

20.62

28.58

28.58

39.67

47.63

RING

SIZE

DE-0,8

DE-1,2

DE-1,5

DE-1.9

DE-2,3

DE-3,2

DE-5

DE-6

DE-7

DE-8

DE-9

DE-10

DE-12

DE-15

DE-19

APP

NO.

A-708

A-712

A-715

A-719

A-723

A-310

A-340

A-605

A-606

A-607

A-608

A-609

A-610

A-615

For use with Rotor Clip TAPE STACKED "DE" Rings. **

TIP

9.53

9.53

9.53

9.53

9.53

9.53

9.53

15.06

15.06

15.06

15.06

19.43

19.43

24.61

24.61

**45°, 90° and Offset applicators for DE, DC, PO/POL, EL, JE and ME

retaining rings - To the end of the applicator designation, add a "4" (45°), "9" (90°), or "7" (Offset.) (Ex., A-7084, A-7089, A-7087, etc.)

D (mm)

9.53

9.53

9.53

9.53

9.53

9.53

9.53

15.88

15.88

15.88

15.88

15.88

15.88

15.88

15.88

WIDTH LENGTH LENGTH OFFSET

B (mm) C (mm)

Rotor Clip has developed a dispenser specifically for metric (DIN 6799) DE rings that are packaged stacked on rods (shown below.) The ends of the rod are secured to the back and top of the dispenser, and once in position, rings are dispensed one part at a time using an applicator. The compact design can be mounted on a work surface, and the corresponding ring number is stamped on the dispenser for easy identification.



Rod-Stacked **Dispensers** (RD)



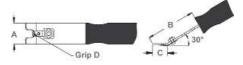


Please wear protective eyewear while installing and removing retaining rinas & hose clamps.

Applicator For use with Rotor Clip "BE/BSE" Rings.

RING SIZE	APP. NO.	BLADE WIDTH A	BLADE LENGTH B	TIP LENGTH C	OFFSET D
BSE-11	A-550	.500	1.375	.375	.375
BE-12	A-551	.500	1.375	.375	.375
BE-14	A-552	.500	1.375	.375	.375
BSE-14	A-553	.500	1.375	.375	.375
BE-15	A-554	.500	1.375	.375	.375
BSE-17	A-555	.500	1.375	.375	.375
BE-18	A-556	.500	1.375	.375	.375
BSE-18	A-557	.500	1.375	.375	.375
BSE-21	A-558	.812	2.156	.625	.625
BE-25	A-559	.812	2.156	.625	.625
BSE-31	A-560	.812	2.156	.625	.625
BE-37	A-561	.812	2.156	.625	.625
BE-43	A-562	.812	2.156	.625	.625
BSE-43	A-563	.812	2.156	.625	.625
BE-50	A-564	1.125	2.250	.750	.875
BE-62	A-565	1.125	2.250	.750	1.000
BSE-74	A-566	1.562	2.469	1.093	1.000
BE-75	A-567	1.562	2.469	1.093	1.000
BE-87	A-568	1.562	2.469	1.093	1.000
BSE-98	Λ-569	1.875	2.812	1.188	1.188

For "EL" Retaining Rings with Grip (D)





RING SIZE	APP. NO.	BLADE WIDTH A	BLADE LENGTH B	TIP LENGTH C	*** REPLC. GRIPS
EL-9	A-091	.438	2.188	.375	A-091G
EL-12	A-112	.438	2.188	.375	A-112G
EL-18	A-118	.625	2.188	.563	A-118G
EL-25	A-125	.750	2.188	.625	A-125G
EL-31	A-131	1.000	2.625	.750	A-131G
EL-37	A-371	1.125	2.625	.813	A-371G
EL-43	A-143	1.125	2.625	.938	A-143G

*** An EL applicator consists of a tool and a grip. Replacement grips may be purchased without replacing the tool by using these order numbers.



TX Applicator - "Easy Guide"

DISPENSERS DISPENSERS

SPRING

RAIL

DISP. NO.

SD-715

SD-719

SD-723

SD-732

SD-704

SD-705

SD-706

SD-707

SD-708

SD-709

SD-610

SD-612

HEAVY

DUTY

DISP. NO

D-712

D-715

D-715

D-723

D-732

D-410

D-360

D-360

D-607

D-608

D-610

D-610

D-612

Designed to comfortably fit in the palm of your hand, the lightweight TX Easy Guide allows you to painlessly install Rotor Clip's TX self-locking retaining rings. The nose is constructed from tool steel, a life extending material. Inside is a spring-loaded magnet. This magnet aggressively holds a retaining ring in place during installation. The spring, along

with the magnet, retracts into the handle while the tool forces the retaining ring over the shaft. Each ring is assigned its own Easy Guide, producing maximum tool performance.

RING SIZE	EASY-GUIDE TX TOOL #	FOR Shaft dia.
TX-9	RP-21104	3/32"
TX-12	RP-21105	1/8"
TX-15	RP-21106	5/32"
TX-18	RP-21107	3/16"
TX-25	RP-21108	1/4"
TX-31	RP-21109	5/16"
TX-37	RP-21110	3/8"
TX-43	RP-21111	7/16"
TY-50	RP-21112	1/2"

External For use with the following retaining ring:



Please contact Technical Sales for availablity tech@rotorclip.com